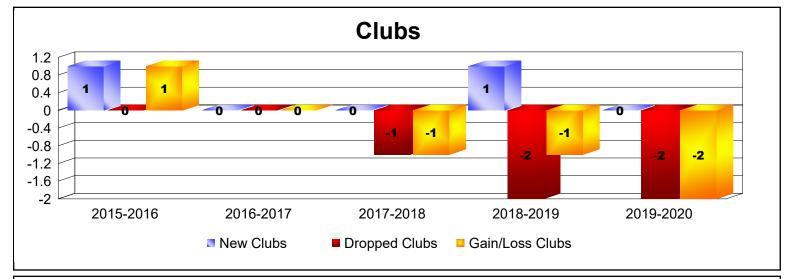
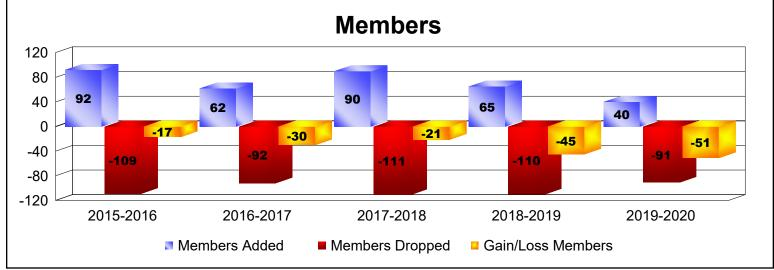
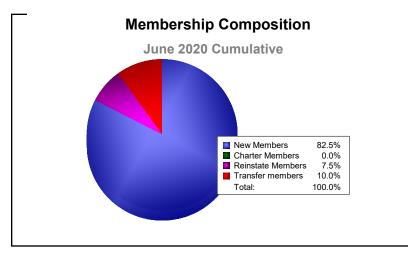
District 6 C

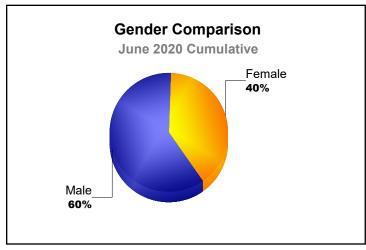
As of June 2020 Cumulative

Year	New Clubs	Dropped Clubs	Gain/ Loss Clubs	New Members	Charter Members	Reinstate Members	Transfer Members	Total Member Added	Total Members Dropped	Gain/ Loss Members
2015-2016	1	0	1	61	23	2	6	92	-109	-17
2016-2017	0	0	0	57	0	4	1	62	-92	-30
2017-2018	0	-1	-1	79	0	1	10	90	-111	-21
2018-2019	1	-2	-1	29	35	0	1	65	-110	-45
2019-2020	0	-2	-2	33	0	3	4	40	-91	-51
Average	0	-1	-1	52	12	2	4	70	-103	-33









MBR0065 Page 1 of 1 7/7/2020 3:49:03AM